November 24, 2014

## Rock Hill Schools

#### District Energy Update

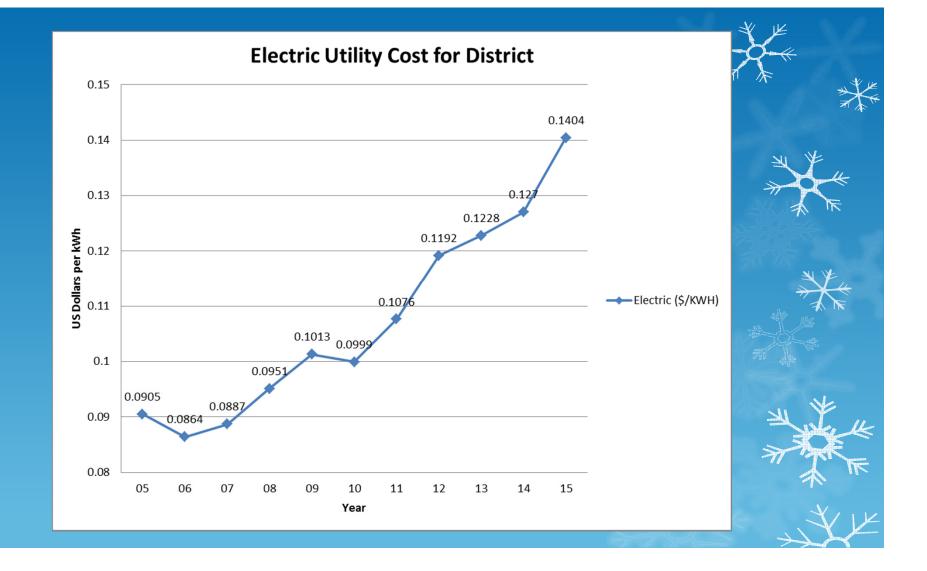
For the period of January, 2014 – June, 2014

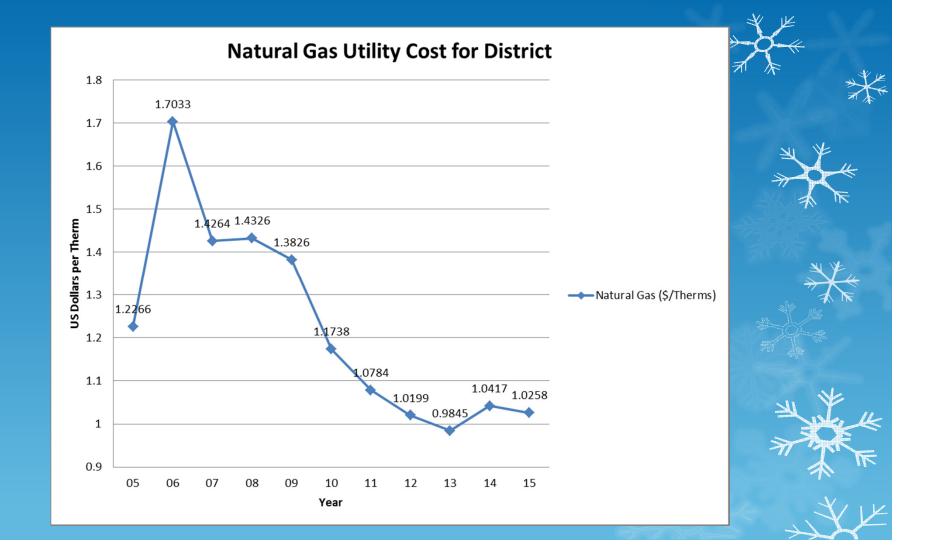
Kim Melander Energy & Systems Manager Benchmarking - Key Performance Indicators (KPI)

- 17,795 students (as of 11/20/2014)
- 3,404,323 Square Feet

<u>KPI</u>	<u>2014</u> <u>RHSD</u>	<u>2013</u> <u>RHSD</u>	<u>2013 National</u> <u>Average</u>	<u>2013 State</u> <u>Average</u>	
EUI or Energy Usage Intensity (kBTU/Sq. Ft.)	35 (+3%)	34 (+13%)	58 (-13%)	38 (+13%)	
Energy \$/Sq. Ft.	1.07 (+6%)	1.01 (+9%)	1.24 (+2%)	1.08 (+2%)	
Energy \$/Student	205 (+4%)	197 (+9%)	181	NA	

Note: Values in parenthesis are percent change from previous period.





	Rock Hill Schools Ene Energy Savings and A For the period of Janu	voidance Report	•	t		
Section 1	Actual U <u>Energy Type</u> Electric Natural Gas	se and Cost for Base Per Base Use Recorded 17,393,040 200,541	<i>riod (1/2009 <u>Units</u> kWh Therm</i>	9 <i>through 6/2009)</i> Avg Unit Cost 0.1046 1.2704	<u>Energy Cost</u> \$1,819,806 \$254,771	
Section 2	Total Energy: Actual Use and Co Energy Type Electric Natural Gas Total Energy:	79,416,546 st With Energy Manager Current Use Recorded 12,898,448 185,975 62,619,903	kBtu ment Progra <u>Units</u> kWh Therm kBtu	Total Cost am (1/2014 through Avg Unit Cost 0.1288 1.0458 Total Cost	\$2,074,577 6/2014) \$1,660,689 \$194,489 \$1,855,178	
Section 3		Fnergy Saved 2014 Com Base - Current 4,494,592 14,566 16,796,642	pared to Bo <u>Units</u> kWh Therm kBtu	se Period <u>Percent Saved</u> 26% 7% Gross Savings:	<u>Total Cost</u> \$159,117 \$60,282 <b>\$219,399</b> <b>11%</b>	
Section 4	Cost Avoidance - Without Our Energy Program:   Rates: Base period consumption at current period rates would be an additional:   \$337,066   "Load Creep": Additional equipment, operating hours and efficiency lost due to age would cost: \$89,575   Adjustments for woother, bill period differences & other deviations				<u>m:</u> \$337,066	
	ENERGY STAR		Tota	l Cost Avoidance: Adjusted Savings:	\$654,111 27%	X



### Notable Accomplishments

Energy Stars awarded to Belleview, Ebenezer, Old Pointe and Rosewood, Sullivan and Saluda Trail.

- 20 of 27 (74%) possible buildings labled
- 6 awarded in 2014

Green Apple Energy Conservation Program.

• 93% of spaces we visit are properly shut down according to our guidelines.



Rock Hil School District Energy Star Buildings 11/24/2014

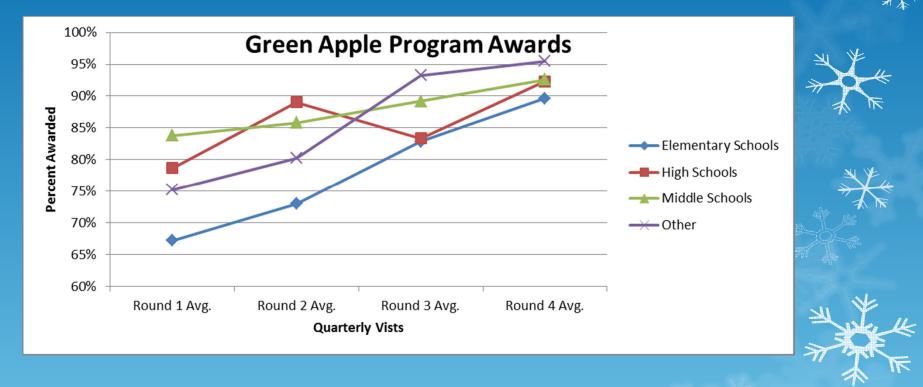
27 Possible Buildings 20 Energy Stars 6 Energy Stars in 2014 74% of buildings have an Energy Star.



	Energy Star Score (Award		
Location	for 75 or better)	Status of Award	
Elementary Schools			
Applied Tech. Center	87	Waiting to Apply	
Belleview ES	96	Awarded in 2014	
Children's School at Sylvia Circle	96	Awarded in 2012	
Ebenezer ES	98	Awarded in 2014	
Ebinport ES	94	Awarded in 2010	
Finley Road ES	94	Awarded in 2012	
Independence ES	100	Waiting to Apply	
India Hook ES	81	Awarded in 2012	
Lesslie ES	95	Awarded in 2012	
Mt. Gallant ES	97	Awarded in 2012	
Mt. Holly ES	86	Awarded in 2012	
Northside ES	93	Awarded in 2012	
Oakdale ES	98	Awarded in 2012	
Old Pointe ES	86	Awarded in 2014	
Richmond Drive ES	90	Waiting to Apply	
Rosewood ES	95	Awarded in 2014	
Sunset Park ES	98	Awarded in 2012	
York Road ES	100	Awarded in 2012	
Middle Schools			
Castle Heights MS	68	Waiting to Apply	
Dutchman Creek MS	71	Awarded in 2012	
Rawlinson Road MS	78	Waiting to Apply	
Saluda Trail MS	76	Awarded in 2014	
Sullivan MS	89	Awarded in 2014	
High Schools			
Northwestern HS	91	Waiting to Apply	
Rock Hill HS	85	Waiting to Apply	
South Pointe HS	88	Awarded in 2012	
Other Buildings	-		
District Offices	84	Awarded in 2013	



#### 2013-2014 School Year



#### Goals

- Energy Star labels for remaining buildings
- Efficiency upgrade projects
  - Demand limiting program in progress.
  - Control system upgrades and enhancements ongoing.
  - Lighting upgrades replace blown bulbs with LED
- Academic collaboration Contact with IB coordinators at schools.
- Utility Reporting to Schools



Questions?

# Thank you. Have a Happy Thanksgiving!